

## GMT MONTHLY MEMBERSHIP PROGRESS REPORT

## Multiple District 316

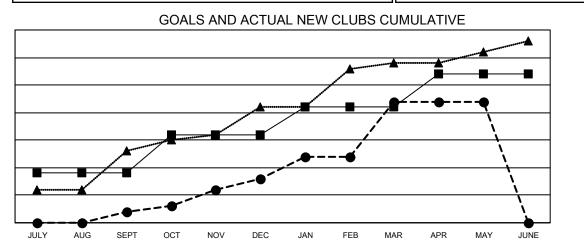
Results as of: 5/31/2020

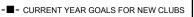
## LOCATION: INDIA

GMT: OPEN

GMT CA 6

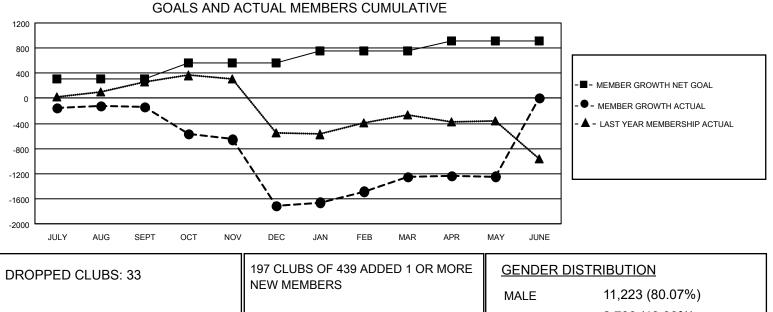
| Clubs                        |               |             |               | Members                      |                          |                         |  |  |
|------------------------------|---------------|-------------|---------------|------------------------------|--------------------------|-------------------------|--|--|
|                              | RESULTS FOR   | R 2019-2020 |               |                              | RESULTS FOR 2019-2020    |                         |  |  |
| QUARTER                      | NEW CLUB GOAL | NEW CLUBS   | DROPPED CLUBS | QUARTER <sup>MI</sup>        | EMBER GROWTH NET<br>GOAL | MEMBER GROWTH<br>ACTUAL | DROPPED<br>MEMBERS ACTUAL<br>(including transfers) |  |
| JULY/AUG/SEPT<br>OCT/NOV/DEC | 9<br>7        | 2           | 5<br>23       | JULY/AUG/SEPT<br>OCT/NOV/DEC | 7 310<br>255             | 521<br>368              | 566<br>1,914                                       |  |
| JAN/FEB/MAR                  | 5             | 14          | 4             | JAN/FEB/MAR                  | 195                      | 693                     | 134  |  |
| APR/MAY/JUNE                 | 6             | 0           | 1             | APR/MAY/JUNE                 | 150                      | 279                     | 243  |  |





- CURRENT YEAR ACTUAL NEW CLUBS

▲ - LAST YEAR ACTUAL NEW CLUBS



| NEW MEMBERS                | MALE   | 11,223 (80.07%)   |   |
|----------------------------|--|---|---|
|                            | FEMALE                                       | 2,793 (19.93%)  |   |
| CLICK HERE FOR CLIMULATIVE | TOTAL FAMILY UNIT MEMBERS                    |   | 4,288   |
| MEMBERSHIP DATA            |  |   |   |
|                            |  |   | 2,628   |
|                            | DOLO   |   |   |
|                            | CLICK HERE FOR CUMULATIVE<br>MEMBERSHIP DATA | CLICK HERE FOR CUMULATIVE TOTAL FAMILY U   MEMBERSHIP DATA TOTAL FAMILY U | MALE   11,223 (80.07%)     FEMALE   2,793 (19.93%)     CLICK HERE FOR CUMULATIVE   TOTAL FAMILY UNIT MEMBERS     MEMBERSHIP DATA   FAMILY MEMBERS PAYING HALF |

© Copyright 2020, Lions Clubs International, All Rights Reserved.